

Lithium Iron Phosphate (LiFePO4)Battery

Features of LiFePO4 battery

- Longer Cycle Life: Offers up to 20times longer cycle life and five times longer float /calendar life than lead acid battery, helping to minimize replacement cost and reduce total cost of ownership.
- Lighter Weight: About 40% of the weight of a comparable lead acid battery. A 'drop in' replacement for lead acid batteries.
- **Higher Power:** Delivers twice power of lead acid battery ,even high discharge rate, while maintaining high energy capacity.
- Wider Temperature Range: -20°C~60°C.
- Superior Safety: Lithium Iron Phosphate chemistry eliminates the risk of explosion or combustion due to high impact, overcharging or short circuit situation.
- Increased Flexibility: Modular Design enables deployment of up to up to ten battery in parallel.

BMS Specification

- Overcharge detection function Over
- discharge detection function Over
- current detection function
- Temperature protection
- Short detection function
- Balance function

Specification

Battery model: YS-48-50



Application

- Electric Vehicles, electric mobility
- Solar/wind energy storage system
- UPS,backup power
- Telecommunication
- Medical equipment
- Lighting
- And so on

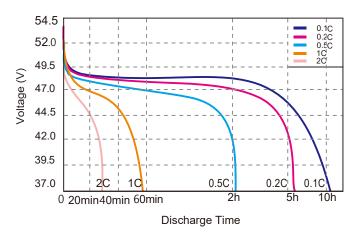
	Nominal Voltage	48V
	Nominal Capacity	50Ah
	Energy	2400Wh
Electrical	Internal Resistance	$\leq 50 \text{m} \Omega$
Characteristics	Cycle Life	>3000cycles @1.0C rate
	Months Self Discharge	<3%
	Efficiency of Charge	100%@0.2C
	Efficiency of Discharge	96~99%@0.5C
Standard Charge	Charge Voltage	54.8±0.1V
	Charge Mode	0.2C to 57.6V,then 57.6V,charge current to0.02C(CC/CV)
	Charge Current	25A
	Max. Charge Current	50A
	Charge Cut-off Voltage	58.5V±0. 1V
Standard Discharge	Continuous Current	40A
	Max continuous discharge current	50A
	Discharge Cut-off Voltage	37.5V
Environmental	Charge Temperature	0 $^\circ C$ to 45 $^\circ C$ (32F to 113F) @60 \pm 25% Relative Humidity
	Discharge Temperature	-20 $^\circ C$ to 60 $^\circ C$ (-4F to 140F) @60 \pm 25% Relative Humidity
	Storage Temperature	0 $^\circ C$ to 40 $^\circ C$ (32F to 104F) @60 \pm 25% Relative Humidity
	Water Dust Resistance	IP56
	Cell & Method	32700 6Ah 15S 9 P
	Shell material	Iron(SGCC)
	Dimensions (in./mm.)	410 x 438 x 134
Mechanical	Weight (lbs./kg.)	Approx:31Kg
	Gravimetric specific energy	85WH/KG
	Protocol (optional)	RS485/RS232
	SOC (optional)	LED



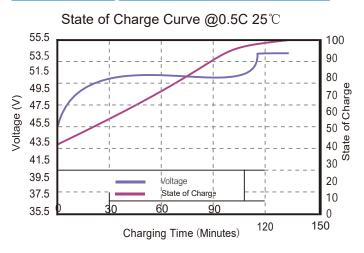
MaxLi®

Different Rate Discharge Curve

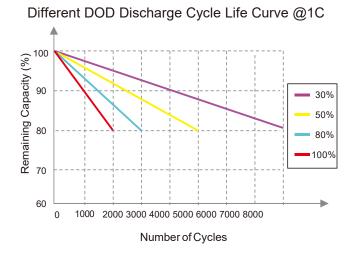
Different Rate Discharge Curve @25°C



State of Charge Curve

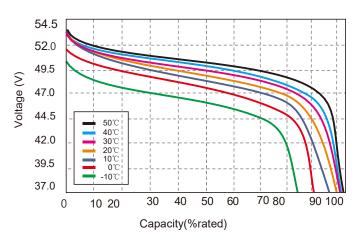


Cycle Life Curve



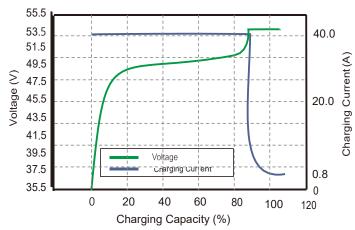
Different Temperature Discharge Curve

Different Temperature Discharge Curve @0.5C

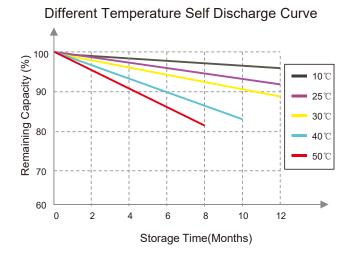


Charging Characteristics

Charging Characteristics @0.5C 25 $^\circ\!\mathrm{C}$



Self Discharge Characteristics Curve



MaxLi Battery LTD.

 Address: Building 9, Hetang Technology
 Park, Bantian Street, Huancheng South Road,Longgang District, Shenzhen, China.

 Tel: +86-755-28711724
 Fax: +86-755-28711726

 Website: www.maxlibattery.com
 E-mail: Rita.Li@maxlibattery.com

